gallery[™] 5 oval whirlpool bath and soaking bath

like its namesake, the gallery™ whirlpool bath is a place of reverence—a haven suited for quiet reflection.





The Gallery[™] is a work of art a clean, stylish well of relaxation, ideal for quiet contemplation.

whirlpool features:

- 4 Fully adjustable TheraPro® jets
- 1 Directionally adjustable AccuPro™ lumbar jet
- Exclusive Tru-Level[™] base system
- Slip-resistant bottom
- Patented Fixed Air Flow System
- Sculpted armrest
- Contoured backrest
- Drain included on whirlpool baths

gallery[™] 5 oval whirlpool bath

model number: N845 - LH, N850 - RH

exterior dimensions:

62" long x 43" wide x 19" high

interior dimensions: 41" long x 26" wide

of Jets/type of Jets:

4 TheraPro® Jets, 1 AccuPro™ Lumbar Jet

operating gallons: 48 gallons

gallery[™] 5 oval soaking bath

model number: N855

exterior dimensions:

62" long x 43" wide x 19" high

interior dimensions: 41" long x 26" wide





Gallery™ 5 Oval Whirlpool Bath

Model: N845, N850

Gallery™ 5 Oval Bath

Model: N855

Ordering Information

Product Code:

N845 Gallery™ 5 Oval Whirlpool Bath Left Hand

N850 Gallery™ 5 Oval Whirlpool Bath Right Hand

N855 Gallery™ 5 Oval Bath

- Left and Right Hand Drain Locations
- · Accessories / Hardware:

Trip-Lever Drain Kit: #X559 Rotary Drain Kit, 26" Cable #8730 4 X TheraPro™ Jet Rings #D095 AccuPro™ Jet Rings #J869

• Trim Kit Finishes Available:

(827) - Chrome

(898) - Brushed Chrome

(815) - Satin Nickel

(829) - Bright Brass

(805) - Platinum

(826) - Brushed Nickel

(849) - Oil Rubbed Bronze.

9-1/2" 12" x 4" 12" x 4" 12" H x 18" L Service Access

Product Shown: Gallery™ 5 Oval Whirlpool Bath Left Hand Shown Model: N845

Installation Notes

Refer to installation instructions included with fixture before beginning installation. Please confirm product availability and specifications before commencing with any installation work.

PRODUCT SPECIFICATIONS AND AVAILABILITY ARE SUBJECT TO CHANGE WITHOUT NOTICE.

Electrical Components and Electrical Specifications do not apply to non-jetted baths.

Technical Specifications

Dimensions

62" L x 43" W x 19" H (1575 mm) L x (1092 mm) W x (543 mm) H

Drain/Overflow

A: 14-3/4" (375 mm) B: 9-1/2" (241 mm)

Cutout

Template Provided P/N P186000

Total Weight

N845, N850: 746 lb (338 kg) / 40 lb/sq. ft. (197 kg/m²) N855: 701 lb (318 kg) / 38 lb/sq. ft. (185 kg/m²)

Operating Gallonage

48 U.S. Gal. (182 Liters)

Product Weight

N845, N850: 96 lb (44 kg) N855: 51 lb (23 kg)

Skirt Mounting

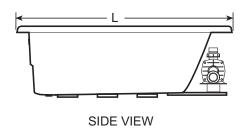
Not Available

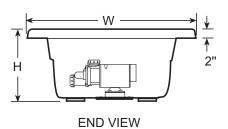
Electrical Specifications Models N845, N850 only Requires a dedicated GFCI protected separate circuit.

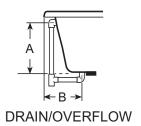
Motor/Pump: 120 VAC, 15 AMP, 60 Hz. RapidHeat TM : 120 VAC, 15 AMP, 60 Hz.

Heater (Optional) Models N845, N850 only Requires a dedicated GFCI protected separate circuit.

RapidHeat™: P/N S750000







^{*} Measurements inside unit represent cutout in floor to allow for drain/overflow.